Fall 2021 New Student Orientation

II. Campus Life

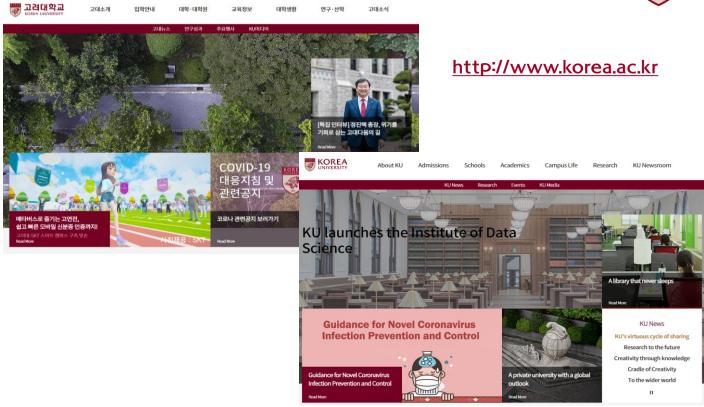
Korea University
Graduate School of International Studies

Table of Contents

- Useful Websites
- KU Facilities
- International Studies Hall Facilities

Korea University Homepage

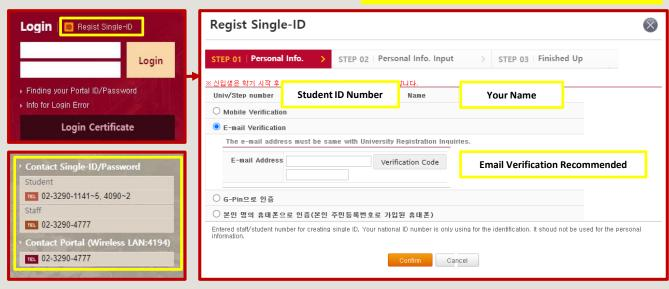




KUPID (KU Portal) https://portal.korea.ac.kr

◆ Single ID Registration (계정 생성) Click 'Regist Single-ID'

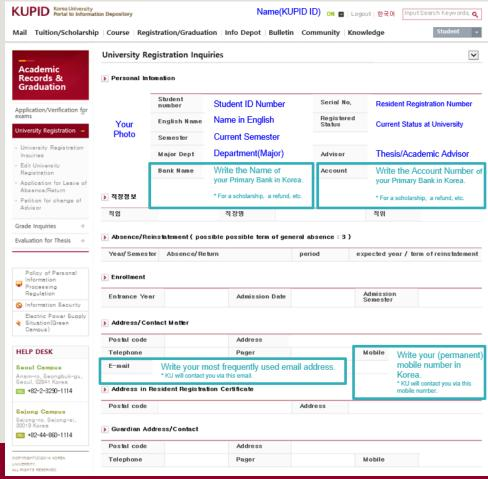
* Available from September 1, 2021



- Please make sure that you enter exactly the same name as you have entered for your online application for admission.
- o If you forgot your ID or Password, click 'Finding your Portal ID/Password.'
- O For inquiries, please contact the relevant department stated in the grey box of the KUPID homepage.

KUPID: Personal Information

o Registration/Graduation > University Registration > University Registration Inquiries



KUPID: Useful Programs

o 정보생활 > 전산자원등록/신청 > 관리프로그램 안내 ※ only available on the Korean website



MS Office User's Guide

o MS Office User's Guide: click the link https://toolinfo.korea.ac.kr

고려대학교 메일 서비스 안내

(Korea University Email Service Guide.)

고려대가 새로운 메일 시스템을 시작합니다.

본 메일 시스템 전환은 보다 나은 교육과 연구 환경을 조성하기 위하여 혁신적인 협업과 소통 기능을 도입하는 과정의 일환입니다. 예일대를 비롯한 세계 100대 대학 중 많은 곳에서 구글과 마이크로소프트의 협업 플랫폼을 교육과 연구에 활용하고 있으며 우리도 4차산업혁명시대의 새로운 교육환경 수요에 대비하여 선제적으로 적용하게 되었습니다. 새롭고 생소한 메일 시스템을 처음 접하는 과정에서 다소 불편함을 드린 점 죄송합니다. 과도기적인 이전과정에서 교직원 여러분의 많은 피드백을 바탕으로 보다 편리하고 수준높은 메일 및 협업 시스템을 제공하기 위하여 최석을 다하겠습니다. 많은 성위과 격려를 부탁드립니다.

-정보전산처장 -

1. 신규 메일 사용법

(New Email Service Usage Guide.)

2. 기존 메일 이전 방법

(How to move existing Email system data.)

3. 자주 묻는 질문 (FAQ)

(Frequently Asked Questions.)

KU Email

o Creating a University Email Account: click the link https://mailinfo.korea.ac.kr

고려대학교 메일 서비스 안내

(Korea University Email Service Guide.)

고려대가 새로운 메일 시스템을 시작합니다.

본 메일 시스템 전환은 보다 나은 교육과 연구 환경을 조성하기 위하여 혁신적인 협업과 소통 기능을 도입하는 과정의 일환입니다. 예일대를 비롯한 세계 100대 대학 중 많은 곳에서 구글과 마이크로쇼프트의 협업 플랫폼을 교육과 연구에 활용하고 있으며 우리도 4차산업혁명시대의 새로운 교육환경 수요에 대비하여 선제적으로 적용하게 되었습니다. 새롭고 생 소관과 매일 시스템을 처음 접하는 과정에서 다소 불편함을 드린 점 죄송합니다. 과도기적인 이전과정에서 교직원 여러분의 많은 피드백을 바탕으로 보다 편리하고 수준높은 메일 및 협업 시스템을 제공하기 위하여 최성을 다하겠습니다. 많은 성위과 격려를 부탁드립니다.

-정보전산처장 -

1. 신규 메일 사용법

(New Email Service Usage Guide.)

2. 기존 메일 이전 방법

(How to move existing Email system data.)

3. 자주 묻는 질문 (FAQ)

(Frequently Asked Questions.)

KU Campus Wi-Fi

o Connect to Wi-Fi on Campus: click the link https://wifi.korea.ac.kr/ku_info/pc_en.html

Korea University Seoul campus wireless Wi-Fi service. Depending on the type of device you are using, you can perform automatic setup or manual setup. Refer to "Device OS-specific setting method" below. How to set by Device OS Frequently Asked Question division OS type Setting division Explanation Download 1. Download and run the setup program 2. Select SSID(SSID : KoreaUniv AP) 3. Enter Portal ID / Password Program Auto Settina Manual Windows OS series the OS of the user device and the Notebook required version is downloaded. 1. Manual Reference Static Setting Manual (Only Windows 8.1, 10 or later) Mac OS series Static Setting 1. Manual Reference Manual Android OS Static Setting 1. Manual Reference Manual Smartphone Apple IOS Static Setting 1. Manual Reference Manual Auto setup program by Windows OS division Download OS type

Program(32bit)

Program(32bit)

Inquiry: Digital Information Center 02-3290-4194, 4201 ~ 4203

Windows XP

Windows 7, 8,0, 8,1, 10

Notebook

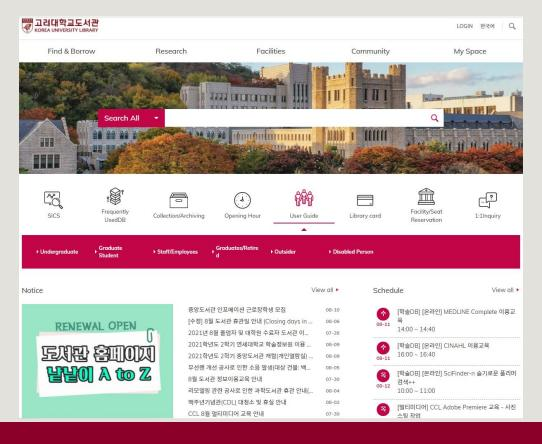


Program(64bit)

Program(64bit)

KU Library

o KU Library User's Guide: click the link https://library.korea.ac.kr



One-Stop Service Center

o Student ID Card, Official Certificate/Transcript, Lost & Found, etc.: click the link http://www.korea.ac.kr/mbshome/mbs/university/subview.do?id=university_050203010000

재학증명서 Certificate of Enrollment	성적(재학생)증명서 Transcript (Enrolled Students)	수료연구경력증명서 Certificate of Research Experience	학적부 사본 (재학생) Copy of School Register (Enrolled Students)
휴학증명서 Certificate of Leave of Absence	성적(수료생, 졸업생)증명서 Transcript (Completed Research Students, Graduates)	외국어시험합격확인서 (재학생) Certificate of Foreign Language Exams (Enrolled Students)	학적부 사본 (수료생, 졸업생) Copy of School Register (Completed Research Students and Graduates)
학위증명서 Certificate of Graduation	수료증명서 Certificate of Course Completion	종합시험합격확인서(재학생) Certificate of Comprehensive Exams (Enrolled Students)	등록확인서 Certificate of Registration
학위예정(학위논문 제출이후)증명서 Certificate of Expected Degree (After Thesis Submission)	수료예정증명서 Provisory Certificate of Completion	제적증명서 Certificate of Removal from Student Register	교육비납입증명서 Certificate of Tuition Payment

- ① Visit the One-Stop Service Center in Central Plaza
- ② Use the Automatic Certificate Issuing Machine on the 1st Floor of International Studies Hall
- ③ Print on KUPID → Information Depot → Certificate Request

o Contact: One-Stop Service Center onestopl@korea.ac.kr 02-3290-1141~5

KU Global Service Center

o Student Visa Management for International Students: click the link https://gsc.korea.ac.kr



KU On-Campus Housing

o Anam Global: click the link https://reslife.korea.ac.kr

Students have to check the schedule of the application on the Anam Global House website and apply for it.

o Contact: reslife_grad@korea.ac.kr, 02-3290-1554~5



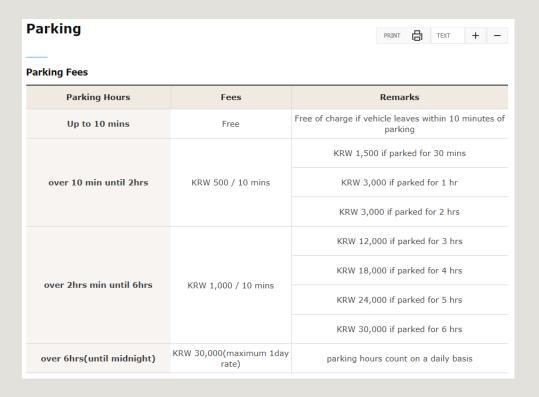
KEB Hana Bank Korea University branch

o You can visit the bank to deal with KU related bank business.



KU Campus Parking

o For more information: click the link http://www.korea.edu/mbshome/mbs/en/subview.do?id=en_010507000000



KU Student Support

◆Student Health Care

- o click the link http://drub.korea.ac.kr
- o If you pay an optional fee per semester along with your tuition fees, you can get treatment for free in case of minor illness, or partial financial support for your medical check-up.
- o Student Health Care Center: 02-3290-1571

♦ Human Rights · Gender Equality Center

- o click the link https://humanrights.korea.ac.kr or http://equity.korea.ac.kr
- o helper@korea.ac.kr 02-3290-1700

♦Campus Safety

- o click the link http://www.korea.ac.kr/mbshome/mbs/university/subview.do?id=university_090701000000
- o General Affairs Department: <u>meteor@korea.ac.kr</u> 02-3290-1161
- o All-Source Situation Room (ASSR): 02-3290-1919



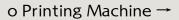
International Studies Hall Facilities (1)

♦ 1st Floor (1F) of International Studies Hall

o ATM →



o Certificate Issuing Machine →







o GSIS Library: Room #121

* Please visit GSIS Administration Office when you need to visit GSIS Library.

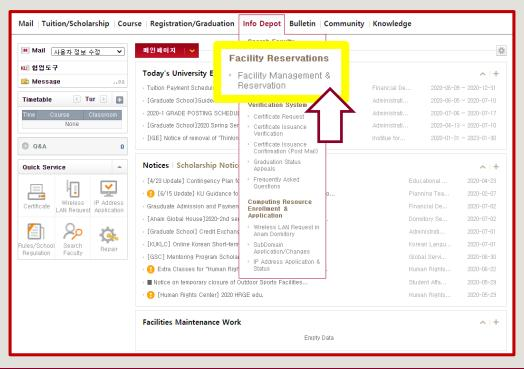
International Studies Hall Facilities (2)

- ◆2nd Floor (2F) of International Studies Hall
 - o KU Bakery: http://kubakery.co.kr 02-3290-5028
 - o Post Office: Room #204, 02-3290-1820
 - o GSIS Administration Office: Room #223, 02-3290-1393~4
 - * Only available for DI
- ◆3rd Floor (3F) of International Studies Hall
 - o CheongDam Study Room: Room #323
 - * Only available for DIS/GSIS students
 - <u>Please refer to the slides: KU Facility Utilization Registration (1)-(4)</u>
- ◆4th Floor (4F) of International Studies Hall
 - o GSIS Student Council: Room #428 studentcouncil.kugsis@gmail.com

KU Facility Utilization Registration (1)

o Follow the steps below and click them:

KUPID → [Info Depot] → [Facility Reservations] Facility Management & Reservation http://cafm.korea.ac.kr/archibus/connect.jsp



KU Facility Utilization Registration (2)

<공간관리 및 실 예약시스템>

- o Follow the steps below and click them:
- ① 출입신청 출입신청
- ② 신청서 등록



KU Facility Utilization Registration (3)

<공간관리 및 실 예약시스템>

o ① Complete the form:

- 신청자 Name, 소속 Dept/Major
- 출입용 신분증 선택 Select your Academic Status
- 연락처 Write your Mobile Number
- 신청자 이메일 Write your Email
- 신청사유 Write the Reason of the Registration Request as To study at Room #323

o ② Click [호실선택] then select:

- 건물 선택: 국제관(011380) International Studies Hall 국제관(011380)
- 층 선택: FL03(지상3층) 3F FL03(지상3층)
- 실 선택: 323(청담 열람실) Room #323 -323(청담열람실)
- 출입기간: Write the Period as **2021-09-01 ~ 2023-08-31**

o ③ Click [출입신청]



KU Facility Utilization Registration (4)

- If you have successfully completed the process, it will be verified within 3 business days.
- After you see the word '(승인)', you will gain access to the International Studies Hall and also to the Room #323, using your student ID card.
- If you do not see the word '(승인)' on the first page of '출입신청', please register it again.
- If your student ID card do not work even though you saw the word '(승인)' on the first page of '출입신청', please contact '종합상황실' (TEL: 02-3290-1919)

